Easy-to-Use Checklist for Downsizing from a House to a New Apartment Community








YOU CAN SURVIVE GOING FROM A HOUSE TO AN APARTMENT....AND LIVE TO TELL ABOUT IT!

USE OUR CHECKLIST TO HELP YOU MANAGE YOUR MOVE.


Here at Nolan Living, we value both our residents and our apartment communities. We know that homeowners face a particular challenge when it comes to embracing apartment living. What to take, what to keep, where will it all fit? We don't have all the answers, but we hope this checklist helps you to streamline your move, consider how you will live in your new apartment home, and choose the furniture, appliances and accent pieces that will quickly foster that 'I'm home' feeling.



APPLIANCES, SMALL KITCHEN-NOTES









FURNITURE AND ACCENT PIECES TO KEEP-NOTES






DETERMINE HOW YOU WANT TO DECORATE YOUR NEW SPACE.

Come up with a design strategy for your new apartment. This will make choosing which furniture you want to take and which pieces you want to donate, sell or repurpose a lot easier. Here are a few tips:

- Don't try to take it all! Prioritize pieces according to your overall design goals.
- Scale your furniture selections to fit in your new apartment.
- Enlist the help of friends and family: ask their opinions on what works.
- Try something new! A daybed can also function as a sofa.... be creative.





2020 West 89th Street Suite 320, Leawood, Kansas 66206 | Phone: 913.652.8600 | Fax: 913.652.6596 Nolan Living Blog | www.nolanrealestate.com

